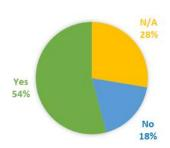
Orchar Park

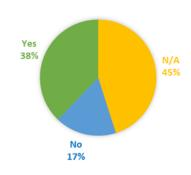
Question 3:





Question 4:

IS THE LOCATION OF THE PROPOSED BIODIVERSITY
GRASSLAND / NATURALISED GRASSLAND IN THE RIGHT PLACE?



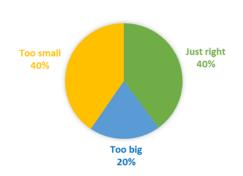
Question 5:

If it is not in the right place, please let us know where would be more appropriate. If you have no comment skip to the next question. Total responses = 9

Area required for play when football on, need the play space x1, perimeter only x4, Best area would be embankments surrounding the edges of the railway line and lined down the houses x1, The areas that aren't used by the public should be used x1, The wooded slope along the northern side of the park should be managed for biodiversity x1, Will need a route through from the top gate with mosaic at the entrance x1.

Question 6:





Note:

- Question 4 and 5 N/A refers to those who chose not to answer the question
- Question 6 N/A stripped out to give picture of those that did answer